INFORMATION PACKET



GEORGIA LINEMAN'S RODEO

FFA-CAMP JOHN HOPE FORT VALLEY GEORGIA-September 11, 2021





RODEO INFORMATION

The Twenty-Eighth Annual Georgia Lineman's Rodeo Competition will be held on September 11, 2021 at Camp John Hope: 281 Hope Entrance Rd, Fort Valley, GA 31030. Teams will compete in two divisions: EMC and Electric Cities.

On Saturday following the Rodeo, there will be an awards presentation on the Camp John Hope Rodeo Field.

Awards will be given to:

- First, second, third, fourth, and fifth place teams overall.
- First, second, and third place teams for events.
- First, second, third, fourth, and fifth place overall apprentice lineman.
- First, second and third place apprentice lineman in each division.
- First, second and third place apprentice lineman for events, per division.

Judges representing each division will judge the rodeo events. Rodeo teams consist of three members: two climbers and a ground person. They may also have a coach if desired. Climbers must be a Journeyman Lineman or meet the qualifications established by the International Lineman's Rodeo Committee. An Apprentice Lineman who has competed as an apprentice for four years or more cannot compete in the Apprentice events. After four years of Rodeo competition as an Apprentice, the Apprentice must compete on a Journeyman team.

A Lineman can be the Groundman but must be designated as the Groundman for the Rodeo.

This packet is intended as an informational resource to answer commonly asked questions about the Lineman's Rodeo. It contains specification pages that may be used to build a practice line as well as information sheets for each announced event in the Rodeo. Also included is a list of common infractions for all events that judges will be looking for.

Registration will be at Camp John Hope on Friday, September 10th with Competition on Saturday, September 11th from 8:00am - 2:00pm. All Apprentices must register individually, and all Team members must register together. All participants must provide a picture ID for registration.

Teams and Apprentices must have their own tools, handlines, hose bags, hand tools, wire brushes and tarp. Teams that might be sharing some major items must register together and let someone know at registration to avoid being scheduled for the same event together. The schedule will be drawn prior to registration.

Each Team is <u>required to supply at least one judge</u> per team for the rodeo.

One judge is required for every three apprentices that are from one utility.

RODEO INFORMATION (cont'd)

All poles for the rodeo will be Penta-treated 40' class 4, unless otherwise noted on event description sheet.

To compete in the Rodeo, please register online at <u>garodeo.com</u> or email your completed forms to Charles Mathis at <u>CMathis@jec.coop</u>. If paying by check, please send form and payment to:

GLRA | 6077 Middleground Road | Louisville, GA 30434

Please attempt to have registrations submitted before <u>August 20, 2021</u> to allow for ordering of supplies and materials.

You are responsible for making your own hotel reservations. GLRA will not be blocking rooms.

There will be a special vendor show on Friday, September 10^{th,} and Saturday September 11th at the FFA Camp. Vendors will be displaying the latest tools and equipment pertinent to Electric Utility Linemen. See agenda for more details.

The **TARGET** date for **Rodeo** field construction has been set for July 13th (Alternate date is tentatively set for July 27th). All Rodeo teams are encouraged to help with the initial construction of the field. Please contact **Bobby Fincher** at **678-729-8049** or email <u>bfincher@ssemc.com</u> to coordinate your help in constructing the rodeo field.

Please do not grill on the Rodeo Field during the rodeo on Saturday. The smoke could be a distraction for the participants competing. Thanks for your cooperation in this matter.

Camp John Hope is a state-run facility, so no alcoholic beverages are allowed at the GLRA awards banquet.

NEW FOR 2021: Competitors' trailers will be required to park on the far end of the field.

Note: All events at the Georgia Lineman's Rodeo are for competition purposes only and in no way should be taken as to what a Journeyman Team or an Apprentice should or should not do at their own company.

EVENT CANCELLATION POLICY

The Georgia Lineman's Rodeo is sponsored and coordinated through the Georgia Lineman's Rodeo Association. GLRA is a non-profit organization that relies on participant entry fees, exhibitor sponsorships, and meal, shirt, and hat orders to finance the Rodeo. Many of the expenses incurred are non-refundable to GLRA.

The Georgia Lineman's Rodeo will be cancelled in the event of prolonged Lightning, Tornados, or other severe weather during the scheduled day of the Rodeo that make it impossible for safe participation. Furthermore, the Rodeo will be cancelled in the event of widespread power outages that require most of the Rodeo participants and judges to return to work.

In the event of cancellation, there will be no refunds for entry fees, sponsorships, and food and/or merchandise orders. Shirts and hats that were preordered and paid for will be delivered later.

The decision to cancel the Rodeo due to weather related issues will be made by the Georgia Lineman's Rodeo Association Board of Directors and communicated by every means possible.

RODEO JUDGE'S SCORING INFORMATION

The GLRA Events Committee sets forth the guidelines listed on the following pages. Each event is worth a total of 100 points.

Bonus points will **Not** be awarded in the 2021 GLRA Rodeo. Places for events will be determined by combination of highest score and fastest time.

JUDGING IS BASED UPON:

- Safety
- Work Practices
- Neatness and Ability
- > Equipment Handling
- > Timely Completion of Event
- Time will be used as a tiebreaker only.
- Total number of events for each team = 3.
- All Safety rules are to be observed during events.
- Rubber gloves ground to ground for all pole events unless otherwise stated in event description.
- All material sent up and down the pole will be hooked on the handline hook or inside a material bag.
- Safety glasses are required for all events.
- Ground man must wear work gloves.
- Hard hats must be worn properly during all events.
- Long sleeve shirts are required.
- A tool inspection will be conducted to check for safe condition and for alterations of tools such
 as: tapered cuts on straps, elongated holes in straps & belts, tape on straps, improper gaff length,
 buckles filed.

JUDGING GUIDELINES

All safety rules are to be observed during events.

INFRACTIONS – 2 POINT DEDUCTION

- 1. Loss of hard hat.
- 2. Not wearing safety glasses.
- 3. No rubber on reach, fall, or slip.
- 4. Dropping tools.
- 5. Cutout with loss of control.
- 6. Hot-dogging.
- 7. Hand line operation while team is climbing.
- 8. Misuse of tools.
- 9. Wearing hard hat backwards.
- 10. Twisted hand line operation.
- 11. Not wearing OSHA approved lineman's belt.
- 12. Poor housekeeping (Tools and material must be kept on tarp).
- 13. Exceeding the mean time to complete an event.
- 14. If the event mean time is exceeded by more than 2 minutes the team will be stopped and be deducted 2 additional points. Timing will continue until the event is returned to normal and both linemen are back on the ground.
- 15. Not wearing work gloves.
- 16. Pushed or rolled up shirt sleeves.
- 17. Being late for an event. Once an event is completed, teams and apprentices will be given 30 minutes to arrive at their next event. Teams and apprentices will be given one 1-hour lunch break.
- 18. Failure to perform an event on schedule unless approved by Master Judge.
- 19. Using unsafe tools in any event.
- 20. IMPROPER ADJUSTMENT ON FALL RESTRAINT WHILE CLIMBING OR IN A WORKING POSITION.

GENERAL RULES – 10 POINT DEDUCTION

- 1. Cut out and fall to the ground.
- 2. Accidental contact with energized phases.
- 3. Working opposite energized phases.
- 4. Insulators being broken during an event.
- 5. Not using hand line or material bag for sending material up and down the pole.
- 6. Ascending or descending the pole while another climber is working or un-safetied.
- 7. FALL RESTRAINT/PROTECTION MUST BE USED IN THE 2020 GEORGIA LINEMAN'S RODEO.
- 8. 5 MINUTES LATE FOR TEST (MORE THAN 5 MINUTES LATE THE COMPETITOR WILL RECEIVE A ZERO FOR THAT EVENT).

DISQUALIFICATION

- 1. Unprofessional behavior.
- 2. Practicing on the Rodeo field prior to the Rodeo.
- 3. Tampering with materials, tools, or equipment on the Rodeo Field.
- 4. Unapproved use of alternates or changing status of team members during the events. See Master Judges for approved use of alternates or change in team status during Rodeo.
- 5. Teams and Apprentices must attempt all events to be eligible to win an event except for a Team or Apprentice being injured the day of the rodeo. Final determination for a Team or Apprentice to win, that did not attempt all events, will be made by the Events committee.

RULES FOR PROTEST

- 1. Protests must be submitted to the Chief Judge **BEFORE** the competitor exits the event.
- 2. Protest must be made on the <u>official protest form</u> to the Chief Judge for that event and resolved before leaving event location. (Protest forms will be at each event)
- 3. If the Chief Judge denies the protest, an additional two-point deduction will be applied to the score on that event.
- 4. Protest may be appealed to the Master Judges. If the Master Judges rule in favor of the team/apprentice, the two-point deduction for the protest will be removed. However, if the Master Judges uphold the decision of the Chief Judge the two-point deduction will remain and an additional two-point deduction will be applied.

General Judging Guidelines

- Teams and apprentices will have a 5-minute set-up time to prepare tools and also ask any questions
 they may have for the judge. If the team or apprentice is not ready at the end of the 5-minute set-up
 time, the event time will begin.
- Climbers may assist each other with safety straps while re-positioning (1 or 2 steps) only.
- Blanket pins, small material (clamps, tie wire etc.) and small hand tools may be carried up in the lineman's ditty bag (no insulators, big bolts or items that may be dropped and injure someone) unless otherwise noted on individual events.
- The 1st climber must carry the handline, one climber must descend the pole to the ground before the handline is dropped and the climber who drops the handline must signal the groundman (yell "headache") before dropping the block.
- The handline may be placed just above the neutral clevis before the neutral is covered, however the climber shall not contact the <u>uncovered</u> neutral with <u>unprotected</u> parts of the body.
- All tools and material must be sent up and down with handline or drop line.
- It is permissible to drop a tag line to the ground from the pole if the climber signals the groundman.
- It is permissible to lower rope blocks to the ground with its own rope.
- Material or tool bags may be suspended or hooked onto the bottom of the handline block.
- Brush/incidental contact of a covered neutral with unprotected parts of the body is not a deduction.
- Brush/incidental contact of a covered primary with unprotected parts of the body is a deduction.
- Hot Sticking Events: the climber cannot encroach inside the minimum approach distance on the hot stick with rubber gloves.
- Climbers <u>cannot</u> encroach inside the minimum approach distance (26 inches) of uncovered primaries that are not being worked with unprotected parts of the body, whether it be sticking or gloving events. The only permissible encroachment is with rubber gloves.
- Working opposite energized phases at the same time is not allowed, whether it is with sticks or gloves.
- Climbers shall not work on the ground with their climbing tools on. Climbing tools are defined by the Event Committee as HOOKS/CLIMBERS ONLY. Body belts are not considered climbing tools.
- Gaffs must be protected with gaff guards outside the 10 ft. circle.
- If material or tools come off the tarp and the groundman places it back on within 10 seconds, this is not a deduction.
- It is permissible for the handline and ropes to come off the tarp and remain there.
- All Team members and Apprentices must wear work gloves while working on the ground.
- The Team or Apprentice should check the working condition of all material and tools provided during the set- up time.

- The Groundman cannot work directly under a climber who is ascending or descending the pole.
- The Groundman cannot stand under a suspended load such as a crossarm.
- Material and tool bags cannot be loaded before time starts; bags do not have to be unloaded before time stops. (Must be unloaded before leaving event site)
- A climber may assist the Groundman pulling rope blocks, or a handline for raising or lowering heavy material.
- Every electrical connection must be wire brushed unless otherwise noted.
- The tie wire can be cut in the set-up time.
- The tie wire cannot be made up in the set-up time.
- Homemade devices used to hold primary cover upright are allowed but <u>must</u> be 10 ft. from the pole and subject to Chief Judge's discretion.
- Insulation shavings falling from the pole are not a deduction.
- Channel locks may be used as a holding tool only.
- No ascending or descending the pole while other climber is un-safetied, working, or if handline is in operation.
- When an event begins and ends with both climbers and the Apprentice back on the ground, the
 following will apply: Event times will start on judges' signal. Event time will stop when the last man
 down has one foot on the ground (earth).

Time will start on judge's signal. Teams and apprentice will start event with safety hooked in D ring or placed over arm. (Cannot hold snap in hand) Time will stop when the last man down has one foot on the ground (earth). However, the fall arrest/safety does not have to be removed from around the pole for time to stop.

JOURNEYMEN EVENTS

Three Competition Events

- 1. Hurtman Rescue
- 2. 8' Wooden Crossarm Changeout
- 3. Mystery Event #1

APPRENTICE EVENTS

Three Competition Events

- 1. Hurtman Rescue
- 2. Switch Relocation
- 3. Mystery Event #1

THE 2021 GEORGIA LINEMAN'S RODEO IS A MANDATORY FALL RESTRAINT/PROTECTION RODEO

"Are you ready?" after contestant responds in the affirmative the judge will say "Go." The clock will start when the judge says go.

Hurt Man Rescue - Simulated Hot on 40' Pole

This event simulates that a man has been injured while working to change out a faulty disconnect. This is a 4kV event and will require rubber gloves ground to ground.

This will be a three-person team event with all three contestants participating at the same time and at the same station. Both climbers will climb the pole to assist with the rescue. One will be in position to set up and operate the OX Block, while the second climber will tie three half-hitches under the arms of the mannequin prior to lowering him to the ground.

The groundman's duties will consist of using the extendo stick to open the switch. Before the mannequin's feet makes initial contact with the ground, the groundman will pull the mannequin by his feet to lay gently on his back within the work area circle.

There will be two judges assigned to each team. Both judges will run stopwatches and observe the team for infractions. Both judges can deduct points from a team at any time.

Prior to start of the event, each team has five minutes to ask questions and adjust belts. Contestants must use the handline provided. The event judge will position the handline the same way for each team. Prior to the start of the event, the handline nor the extendo stick can be adjusted.

A shotgun stick will be locked in the eye of the line side jumper hot line clamp. The fuse barrel will be in the closed position. The line side and load side jumper will be connected to the primary indicating that it is still energized. An extendo stick will be laying on a tarp.

The linemen's belts and hooks will be placed inside the 10' circle simulating typical backlot procedures. Hooks and belts can be laid out in any sequence. Safeties shall have all double locking hooks snapped into a "D" ring. Hooks or climbers may have gaff guards off while in the circle only. Rubber gloves shall be cuff down in their bag with at least one snap snapped. Climbers and belt may not be put on until time starts.

Three half hitches are the only acceptable knot. The lineman on the pole must call out "Headache" loudly if any item is dropped. The "rope" on the Buckingham Super Squeeze Rescue belt is the only item to be cut. There will be a 10-point deduction for cutting the belt in the wrong place.

Buckingham will supply the Ox Block Handline kit (50061A-4/80-Ox Block 80' Handline Kit)

The rescue mannequin will be equipped with the Buckingham Super Squeeze (Buckingham 488PR-Rescue Super Squeeze) (see page 30 from the General Rules for pictures)

The OX Block must be used by engaging the friction bar with a minimum of three clicks on the friction bar gate. Contacting the pole is acceptable but the mannequin will be lowered in a smooth and controlled descent to prevent hanging up on material. Time is over when the mannequin is on the ground and the groundman is on his knees and touches the mannequin's chest to prep for CPR. The contestants will assist in hanging the mannequin for the next team.

Event Guidelines:

- Time starts when judge says "go" while the team is outside the 10' work circle
- Journeymen may only put their climbers and belt on in the work circle after time starts.
- One contestant will be the initial responder verbally stating to the judge that an "Emergency Call has been made and Emergency Responders are on the way"
- The groundman will retrieve the extendo stick and open the cutout using the ring in the barrel. After opening, the stick will be retracted and positioned back on the tarp.
- After the disconnect is opened one of the climbing journeymen will ascend the pole and lift the line side and load side jumper from below the neutral.
- Both climbers will have to be on the pole and in position for the rescue.
- One climber will ascend above the mannequin to set up and operate the OX Block with three clicks on the friction gate before cutting the safety of the mannequin.
- The second climber will tie three half-hitches under the mannequin's arms prior to lowering the mannequin.
- The mannequin shall be lowered in a smooth and controlled manner to the ground
- Contacting the pole is acceptable.
- Before the mannequin's feet makes initial contact with the ground, the groundman will pull the mannequin to lay gently on his back within the work area circle. Points will be deducted for allowing the mannequin to hit the ground too hard or the groundman not assisting the mannequin to the ground on his back.
- Time is over when the mannequin is on the ground and the groundman is on his knees and touches the mannequin's chest to prep for CPR (groundman shall be kneeled down next to the mannequin's chest so that CPR could actually be done)
- The knots and or handline shall not be adjusted by the groundman (only incidental contact is allowed)
- Judges use a 3" PVC conduit between the rope and the mannequin to evaluate the rope knot.
- Points will not be deducted for a "too tight knot" only for a "too loose knot".

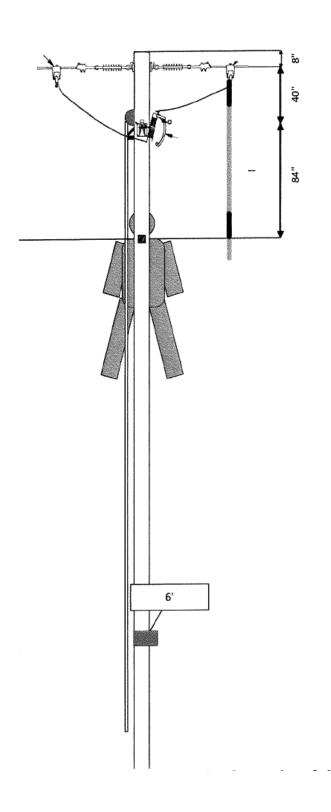
- Although the time has stopped the team will continue to be judged until the event is restored, (proper work practices will be used while restoring the event, properly using ring on barrel to close switch, retracting the stick, and placing back on the tarp etc.) and the team has verified their score and left the exit gate at the event.
- One or both climbers will remain on the pole to assist with restoring the event for the next competitors.
- Exceeding 4 minutes to complete the event will result in a two-point deduction.

Teams must provide their own Extendo Sticks

40' Class 4 poles will be framed as follows:

- ► Single phase primary Double Dead End in the 8" hole from the top of the pole (4KV)
- ► Closed disconnect on a switch bracket located 40" from the Dead-End Bells on the opposite side of the pole from the neutral.
- A shotgun stick will be locked in the eye of the line side disconnect hot line clamp.
- ► Hand line is hung on the back-side switch bracket on the same side of the pole as the neutral and block must remain there during rescue
- ▶ Neutral conductor will be located 84" below switch bracket.
- ▶ Mannequin will be hung just above the neutral, on the same side of the pole as the neutral.
- ▶ There will be a mark on the pole 6' above the ground level for climbing purposes.

The diagram below is an example only, the construction at the grounds will be built similar but may differ as conditions dictate.



8' Wooden Crossarm Changeout

Mean Time 12 Minutes

Drop Dead Time 15 Minutes

This event will consist of a journeyman team changing out an 8' crossarm on a B phase structure that is simulated dead and grounded. A new 8' wooden crossarm and new material and hardware will be provided. The wire will be tied in with preform ties. New ties and rubber grommets will also be provided. The team will make up the new arm on the ground and all new hardware and material will be used. Time will start when the first climber's hook touches the pole and time will stop when the last climber's foot touches the ground. Old arm must be completely broken down before time stops. A two-point deduction will occur for every piece of hardware not broken down from old arm when time stops. Rubber gloves will be worn ground to ground.

- Event is considered dead and grounded
- Climbers can work opposite phases
- Rubber grommets must be changed
- No cover up is required
- All new material and hardware will be used, and it will be marked
- Climber may assist groundman construction of new arm but cannot wear climbers
- Time stops when last climber's foot touches the ground
- Old arm must be completely broken down when time is stopped

MYSTERY EVENT

All information on Mystery Event will be picked up at time of Registration

Apprentice Hurtman Rescue on 40' Pole

Mean Time: 5 minutes

APPRENTICE MUST WEAR RUBBER GLOVES DURING THIS EVENT.

Buckingham will supply the 488PR – Rescue Super Squeeze for the manikin and the 50061A-4/80-Ox Block 80' Handline Kit for this event.

Time starts at the judge's signal with the apprentice standing at an arm's length from their climbing tools. The apprentice's belt and hooks will be hanging on short pole to simulate truck bin, safety strap snapped into D-ring and belt unbuckled. No belt will be allowed to be placed on or around the pole.

Looking at the pole from the cross-arm side, the hand line will be hung on the right side. The hurt man will hang in the center of the pole on the cross-arm side with both ends of the Buckingham Rescue Super Squeeze safety rope through the braces. This will simulate an injury to a right-handed man wearing a fall arrest belt.

The apprentice must properly use the Buckingham Ox Block and attached handline to lower the manneguin.

The apprentice must take two wraps around the friction bar of the Ox-Block.

The apprentice will not be allowed to throw the handline over the crossarm to lower the mannequin.

If you are unsure as to how to properly use the Buckingham Ox Block handline, visit the Buckingham booth at the expo for detailed instructions. Link to Buckingham is: http://buckinghammfg.com/products/utility/supersqueeze-with-woven-inner-strap-for-distribution-488w2q3/

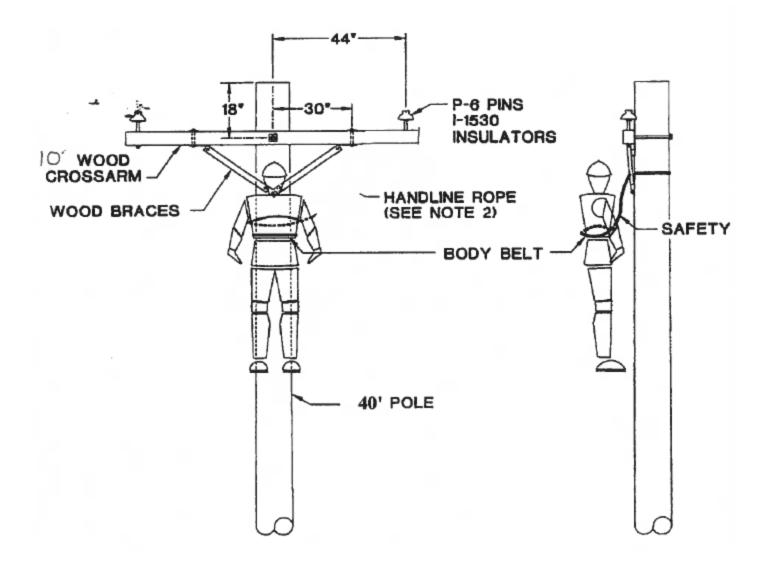
The mannequin should be tied under the arms with three half hitches. (Eye splice should not be used as part of hitches.) The half hitch is the only acceptable knot.

Be sure to call out "Headache" or similar warning loudly if you drop any part of the Ox Block handline such as the hook or snap.

The handline hook or snap must land in the circle of wood chips at the base of the pole if dropped.

You must cut the Buckingham Super Squeeze rope. There will be a 10- point deduction for cutting the Super Squeeze belt.

The mannequin should be moved smoothly to the ground without contacting the pole.



Ox Block will be installed 30 inches from the pole just outside of the wood brace.



Switch Relocation

Mean time 10 minutes

Drop dead time 12 minutes

In this event the apprentice will relocate the switch from one side of the pole to the other on existing t-brackets. The switch will be connected to the line with #6 copper and hotline clamps. Before climbing the pole, the apprentice will open the cutout with a long stick and lower the barrel to the ground. The apprentice may then tool up and ascend the pole. When the apprentice reaches the neutral, the hose provided must be moved to the other side of the square rack. Before the switch can be moved, both jumpers must be removed from the line. Once the switch is moved the jumpers can be installed again. The apprentice will climb back down and belt below the neutral and move the hose to its original position. After reaching the ground, the apprentice will remove their hooks before hanging the barrel back in the switch and making it hot. Time will start on the judge's signal and will stop when the barrel is closed, and the long stick is fully retracted. The apprentice must call out "coming hot" before closing the switch, and the finger must be inside the ring opening and closing the switch. Rubber gloves must be worn ground to ground and when opening and closing the switch. Each apprentice must provide their own long stick and running line for this event. Facing the neutral, the hose will be placed on the left side of the pole when the event starts. The right side of the pole will be the source side. The apprentice may work on the ground with their belt on, but hooks must be removed for all groundwork. The line must be brushed before installing the hotline clamps. Dropping the switch will result in a 10point deduction.

MYSTERY EVENT

All information on Mystery Event will be picked up at time of Registration

2021 Georgia Lineman's Rodeo Event Questions

Please submit all event questions directly to the Georgia Lineman's Rodeo Association using the contact information below. <u>ALL QUESTIONS MUST BE SUBMITTED VIA EMAIL OR VIA THE WEBSITE.</u> <u>NO QUESTIONS WILL BE ANSWERED BY PHONE.</u> Do not forget to include your contact info.

Bobby Fincher, Events Committee Chair: bfincher@ssemc.com

Website Submission: www.garodeo.com/faq

GLRA Events Committee Members

Tony Jordan

Ronnie Poston, Cartersville Electric

Blake Manning, Crisp County Power

Wayne Connell, Jackson EMC

Les Wilson, Marietta Power

Bo Hopkins – Flint Energy

Patrick LeCroy - Greystone Power

Ryan West- Walton EMC

Please have ALL questions submitted before <u>Friday</u>, <u>September 3, 2021</u>. Questions submitted after this date will not be answered.



2021 Georgia Lineman's Rodeo Camp John Hope (FFA), Fort Valley, GA September 11, 2021

TEAM ENTRY FORM

Registration Fee: \$350 – In State | \$450 – Out of State

Registration Deadline: Friday, August 20, 2021

Each Team is required to provide One Judge per team for the rodeo.

Utility Name: _____ Contact: _____

Address: Cit	ty:	_ State:	_ Zip:		
Division:					
Please email completed form to Charles Mat					
NOTE: You must submit payment via the wel	bsite after sending yo	our form. <mark>Gar</mark> a	odeo.com		
	Journeyman #1				
Name:		T-Shirt Size:			
Signature:					
	Journeyman #2				
Name:		T-Shirt Size:			
Signature:					
	Groundman				
Name:		T-Shirt Size:			
Signature:					
Alternate					
Name:					
Signature:					
Rodeo Coach's Name:					
Phone Number:	Email:				

I understand that all hooks, belts, and hand tools furnished by me will be in a safe operating condition. Participants are responsible for their own transportation, hotel, and meal expenses in route and during the Rodeo. Participants will be required to sign a liability release before participating in the Rodeo; releasing the Rodeo sponsors and their employer from any liability should an injury occur during the Rodeo.



2021 Georgia Lineman's Rodeo Camp John Hope (FFA), Fort Valley, GA September 11, 2021

APPRENTICE ENTRY FORM

Registration Fee: \$125 – In State | \$175 – Out of State

Registration Deadline: August 20, 2021

If a utility sends multiple apprentices, <u>One Judge</u> is required for every three apprentices competing.

Utility Name:	C	ontact:		
Address:	_City:		State:	Zip:
Division:				
Please email this form to Charles Mathis	at <u>CMathis@jec.</u>	coop or fa	ax it to 706.5	647.5051
NOTE: You must submit payment via the	website after sei	nding you	r form. <u>Garo</u>	deo.com
	Apprentice	1		
Name:		T-Shirt Si	ize:	
Signature:				
Name of your Rodeo Coach:				
Coach's Phone Number:				
Coach's E-mail Address:				
Utility Contact Person:				

I understand that all hooks, belts, and hand tools furnished by me will be in a safe operating condition. Participants are responsible for their own transportation, hotel, and meal expenses in route and during the Rodeo. Participants will be required to sign a liability release before participating in the Rodeo; releasing the Rodeo sponsors and their employer from any liability should an injury occur during the Rodeo.



2021 Georgia Lineman's Rodeo Camp John Hope (FFA), Fort Valley, GA | September 11, 2021

JUDGE'S REGISTRATION FORM

Registration Deadline: Friday, August 20, 2021

One Judge is required for every 3 apprentices competing and One Judge is required for each team competing.

Judges should handle their own accommodations.

ty Maine		Contact:	
ress:	City:	State:	Zip:
es: Please email t	this form to Charles Mathis at C	CMathis@jec.coop or	fax it to 706.547.5051
Name:		Title:	
Event judge in Prior Roo	deos:		
Phone:	Fax:		Shirt Size:
Email:			
	rience do you have?		
Name:		Title:	
Event judge in Prior Roo	deos:		
Event Preferred:			
	Fax:		
Email:			
What type of line exper	rience do you have?		
Name:		Title:	
Event judge in Prior Roo	deos:		
Event Preferred:			
	Fax:		
Email:			
	rience do you have?		



2021 Georgia Lineman's Rodeo Camp John Hope (FFA), Fort Valley, GA September 11, 2021

RODEO T-SHIRT ORDER FORM

Please use this form if you would like to purchase rodeo gear. Shirts are included for Teams and Apprentices.

Please email this form to Charles Mathis at CMathis@jec.coop or fax it to 706.547.5051

NOTE: You must submit payment via the website after sending your form. Garodeo.com

<u>S</u>	HORT SLEEVE	LONG SLEEVE			
Small	_ \$15.00 \$	Small	\$20.00 \$		
Medium	\$15.00 \$	Medium	\$20.00 \$		
Large	_ \$15.00 \$	Large	_ \$20.00 \$		
XL	_ \$15.00 \$	XL	\$20.00 \$		
2 XL	_ \$17.00 \$	2 XL	\$23.00 \$		
3 XL	_ \$17.00 \$	3 XL	\$23.00 \$		
4 XL	_ \$17.00 \$	4 XL	\$23.00 \$		
<u>CHILDREN S</u>	SHIRTS (SHORT SLEEVE ONLY)		<u>HATS</u>		
Youth Small	\$12.00 \$	One Size	\$12.00 \$		
Youth Medium	\$12.00 \$	-			
Youth Large	\$12.00 \$	-			
TOTAL ENCLOSED \$					
Orders can be picked up at the registration table on Friday, September 10 th between 10:00am – 2:00pm. Please provide the name of the person who will be picking up the order:					
Name:	Name: Utility:				

Phone: Email:



2021 GEORGIA LINEMAN'S RODEO



FRIDAY, SEPTEMBER 10

10:00am - 12:00pm

JUDGES' MEETING (MANDATORY)

Judges will receive their assignments & official shirts

10:00am - 2:00pm

VENDOR EXPO

Come check out the latest products and services.

10:00am - 2:00pm

RODEO REGISTRATION & SALES

Registration for apprentices, teams, and greeters.

SATURDAY, SEPTEMBER 11

8:00am

OPENING CEREMONY

8:30am

2021 GLRA RODEO COMPETITION

8:30am

OUTDOOR VENDOR EXPO

AWARDS WILL BE DISTRIBUTED ON THE RODEO FIELD IMMEDIATELY FOLLOWING COMPLETION OF EVENTS

THANK YOU 2019 SPONSORS!

MATERIAL SPONSORS















AWARDS BANQUET SPONSOR



www.lee-electrical.com Aberdeen, NC

PLATINUM SPONSORS





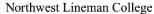




























2021 Georgia Lineman's Rodeo Camp John Hope (FFA), Fort Valley, GA September 11, 2021

SPONSORSHIP OPPORTUNITIES

PLATINUM EVENT SPONSOR	JUNIOR LINEMAN SPONSOR Limited to one sponsor.
\$1,000	\$1,000
Benefits	Benefits
Sponsor's name on event trophies & plaques	 Sponsor's name displayed on event tent during rodeo
 Sponsor's name displayed on event tent during rodeo 	 Sponsor name on all Rodeo pages on www.GARodeo.com
 Logo and web link on all Rodeo pages on <u>www.GARodeo.com</u> 	 Logo in the 2022 Sponsorship Packet
 Logo in the 2022 Sponsorship Packet 	 Exhibit space at the Indoor/Outdoor Vendor Expo
 Exhibit space at the Indoor/Outdoor Vendor Expo 	 Exhibit space at the Outdoor Vendor Expo (Rodeo Field)
 Premium exhibit space at the Outdoor Vendor Expo (Rodeo Field) 	 Recognition from the stage at the Awards Banquet
 Recognition from the stage at the Awards Banquet 	

SPONSORSHIP QUESTIONS:

Kathy Ivie, GLRA 770.266.2332 kivie@waltonemc.com



GOLD SPONSOR	SILVER SPONSOR
\$500	\$250
 Sponsor name on all Rodeo pages on www.GARodeo.com Exhibit space at the Indoor/Outdoor Vendor Expo 	 Sponsor name on all Rodeo pages on www.GARodeo.com
 Exhibit space at the Outdoor Vendor Expo (Rodeo Field) 	

SPONSORSHIP QUESTIONS:

Kathy Ivie, GLRA 770.266.2332 kivie@waltonemc.com

SPONSORSHIP FORM

2021 GEORGIA LINEMAN'S RODEO

SEPTEMBER 10-11, 2021 | CAMP JOHN HOPE, FFA



Com	pany			
 Cont	act Name			
Title				
 Addr	ress			
City			State Zip	
 Phor	ne	Email		
Web		REGISTRATION DEA	DLINE IS AUGUST 20, 2021	
SPONSORSHIP LEVEL If you're paying via credit card, p		If you're paying via credit card, please e	email	
	Platinum Event Spor	nsor \$1,000	(cmathis@jec.coop) the completed sport form or fax to 706.547.5051. Please visit	
	Junior Lineman Spor	nsor \$1,000	garodeo.com for payment.	
	Gold Sponsor	\$500	If you're paying via check, please email	
	Silver Sponsor	\$250	(cmathis@jec.coop) the completed sport form or fax to 706.547.5051 and mail a	
Will Exhibit On: Friday			of it with your payment to GLRA 6077 Middleground Road Louisville, GA 304	
-	Saturday		Payment Methods	
	Friday & Saturday	y	☐ Enclosed is a check payable to Georgia Lineman's Rodeo Association	3
			☐ I am paying via credit card	